

THE 2021 CALENDAR

CALENDAR SEASON 3 WE RACE ASONE Barcelona 1 07-08-09 MAY 2~\$. SPAIN Circuit de Barcelona-Catalunya Le Castellet 2 18-19-20 JUNE FRANCE Circuit Paul Ricard Spielberg З 02-03-04 JULY AUSTRIA Red Bull Ring **Budapest** 30-31 JULY - 01 AUGUST 4 HUNGARY Hungaroring Spa-Francorchamps 5 27-28-29 AUGUST BELGIUM Circuit de Spa-Francorchamps Б 03-04-05 SEPTEMBER NETHERLANDS Circuit Zandvoort Sochi 7 24-25-26 SEPTEMBER RUSSIA Sochi Autodrom ALL FI SUPPORT EVENTS

The third FIA Formula 3 season is set to commence at Spain in May. The campaign will comprise a total of seven rounds, all support events of the Formula 1 World Championship.

21 RACES

Following a change to the Sporting Regulations, the new season will see three races per round - the previous total was two - forming a 21-race season three more than in 2019 and 2020.

IN 2021

2



MP MOTORSPORT



CURRENT

TEAM INFO

[5]

FOLLOW THE DUTCH TEAM

🜐 www.mpmotorsport.com 🛛 💆 @mpmotorsport_ 🧿 @officialmpmotorsport 🥈 @mpmotorsport / STATISTICS*

Postal Address MP Motorsport Stougjesdijk 20 3273 LN Westmaas The Netherlands Tel. +31 (0)651 67 01 58 Email info@mpmotorsport.com

Team PR Loïs de Bruin PR Tel. +31 611 13 69 31 PR email lois.debruin@mpmotorsport.com

Team PR Jennifer Chau PR Tel. +31 629 75 05 29 PR email jennifer.chau@mpmotorsport.com

TEAM STAFF

Team Principal Sander Dorsman Team Manager Jeremy Cotterill Team Coordinator Jennifer Chau Engineer David Versalko Engineer Paolo Angilella Engineer Thomas Tessore Engineer Nicolas Pipet Mechanic Aivar Heidemaa Mechanic Boris Penel Mechanic Sergio Reina Herrera Mechanic Kristian Turpeinen Mechanic Robert Bleijenberg Mechanic Arjan Opmeer



Races	52	
Races in the points	40	
All cars in the points	0	0
Points	390	204
Wins		1
Podiums		7
1-2 Finishes	0	0
Podium lockouts	0	0
Best Race Position	1st	1 st
Pole Positions	0	0
Front-Rows	1	1
Front-Row lockouts	0	0
Best Grid Position	2nd	2nd
Fastest Laps		4
Fastest Laps Bonus Points		
Races led		
Laps led	33	12
Kms led	168	

FOR THE RECORD

2019 6th in Championship • 77 pts **2020** 6th in Championship • 109 pts - 1 **P**

THEIR WINS	

2020 Silverstone 2 Race 2 (Viscaal) 2021 Zandvoort Race 2 (Martins)





VICTOR MARTINS

Nationality French Date of birth 16/06/2001 Place of birth Varennes-Jarcy, France Height 173 cm Weight 69 kg

FOLLOW HIM

[5]

Web www.victormartins.fr Twitter @VictorMartinsFR Instagram @victormartinsfr

CAREER

2021 Alpine Academy Driver 2020 Formula Renault Eurocup - Champion Renault Sport Academy Driver 2019 Formula Renault Eurocup - 2nd F3 Asian Winter Series Renault Sport Academy Driver Formula Renault Eurocup - 5th 2018 Formula Renault Nothern European Cup - 12th Renault Sport Academy Driver Championnat de France F4 - 2nd 2017 Championnat de France F4 2016 2013-17 Karting

CURRENT



#17 MAR

ROOKIE

HIS F3 STATS*

Races

Points

Wins

Podiums

Races in the points

Best Race Position

Best Grid Position

Fastest Laps Bonus Points

Pole Positions

Front-Rows

Fastest Laps

Races led

Laps led

Kms led

18

13

.117

1

. 5

1 st

0

. 1

1

3

3

57

2nd



Caio Jotta Collet Nationality Brazilian Date of birth 03/04/2002 Place of birth São Paulo, Brazil Height 177 cm Weight 66 kg

COLLET

FOLLOW HIM

Web www.caiocollet.com.br Twitter @caio collet Instagram @caiocollet Facebook @collet.caio

CAREER

- 2021 Alpine Academy Driver Formula Renault Eurocup - 2nd 2020 Castrol Toyota Racing Series - 7th Renault Sport Academy Driver 2019 Formula Renault Eurocup - 5th
- Championnat de France F4 Champion 2018 ADAC Formel 4 - 16th
- 2017/18 Formula 4 United Arab Emirates (UAE) Championship - 6th
- 2009-17 Karting



Best Race Position

Best Grid Position

Fastest Laps Bonus Points

Pole Positions

Front-Rows

Fastest Laps

Races led

Laps led

Kms led

CURRENT

STANDING

87 PTS

3rd

0

0

4th


0

0

0

0

0





STANDING



TIJMEN VAN DER HELM

Nationality Dutch Date of birth 26/01/2004 Place of birth Den Hoorn, Netherlands Height 184 cm Weight 70 kg



FOLLOW HIM

Twitter @TijmenDer Instagram @tijmenvanderhelm Facebook.com/tijmen.vanderhelm

CAREER HIS F3 STATS* Castrol Toyota Racing Series - 14th 2020 Formula Renault Eurocup - 12th F4 United Arab Emirates certified by FIA - 10th 2019 F4 Spanish Championship - 4th 2012-18 Kartina

)
--	---

Races 18 Races in the points Points Wins Podiums 13th Best Race Position **Pole Positions** Front-Rows **Best Grid Position** 15th Fastest Laps Fastest Laps Bonus Points Races led Laps led Kms led





THE OFFICIAL WEBSITE

W/W/W/FIAFORMULA3.COM

Fresh for 2020, our website was designed to gather results, standings, and in-depth biographies on each of the drivers, but with a more user friendly and accessible look and feel. We will also continue to bring you the latest news, exclusive interviews, and features, with fresh pictures from the track.

HIGHLIGHTS

and fans.

session.

• Number one tool for media, partners

• Exclusive articles, images and videos.

• Updated whithin minutes of each



LIVE TIMING

Our official website is the best place to follow the FIA Formula 3 Championship, with living timing and text commentary keeping you up to date on all track action as it happens.

VIDEO

Official race highlights, enthralling best bits and fun features, our website now contains more video content than ever before, ready and waiting for fans and media to watch and enjoy.

2020 STATISTICS*

718,609 UNIQUE VIEWS FROM OVER 100 COUNTRIES

1,847,731 PAGE VIEWS



TOP 10 COUNTRIES*

	UNIQL	JE VIEWS
1. United Kingdom	¥	76,496
2. United States	_	57,661
Netherlands		34,356
4. Norway	41-	16,113
5. Spain		11,032
6. New Zealand	₩	9,619
7. Russian Federation	ו 💻	8,972
8. Sweden		8,395
9. Poland		7,488
10. Switzerland	+	5,478

*2020 Season (from 01/05 to 31/09/2020)

-		

HOME PAGE

RESULTS

LATEST NEWS **TEAMS & DRIVERS** DRIVERS' PROFILE TEAMS' PROFILE CALENDAR



[4]



TWITTER

KEEP UP TO DATE WITH US ON SOCIAL MEDIA

If you want to be in the know about all the latest things happening in the Formula 3 paddock, then our Twitter account (@FIAFormula3) is the place to follow us! Our Twitter is how we keep our community up to date with all the latest news, pictures, and announcements about our teams and drivers.

During race weekends, we tweet about breaking news, reports, results, and standings, and share images from the starting grid, podium, and press conferences. We also bring you clips from special events, like driver appearances and prize giving ceremonies, as well as on-track action from race weekends and driver interviews. If you don't want to miss a scrap of action, make sure to follow us on Twitter.

https://twitter.com/FIAFormula3

FOLLOW US!

FLY ON THE WALL

- A direct source of information from the track, the fly on the wall, the paddock insider and the drivers' best friend!
- Relays news, announcements, results, etc.
- Tweets pictures from the starting grid, the podium, special events, etc.

STATISTICS



*AS OF SEPTEMBER 22, 2021

2020 AUDIENCE

TOP COUNTRIES

UK		22%
UN		ZZ /0
Spain	7%	
Japan	7%	
France	6%	
USA	6%	
Netherlands	5%	
Brazil	5%	
Italy	4%	
Germany	4%	
Mexico	3%	

LANGUAGE

English Spanish 17% Japanese 8% French 6% Portuguese 6%

YEAR-ON YEAR GROWTH



84%



INSTAGRAM

KEEP UP TO DATE WITH US ON SOCIAL MEDIA

Our Instagram (@fiaf3) is the place to be if you are looking for a virtual behindthe scenes pass. Every race weekend we provide you with a rare glimpse into the world of our drivers, with unseen images and videos from the pitlane, the track, and the paddock. From tears of laughter between teammates to euphoric moments in parc ferme, our Instagram Stories capture the truly unmissable moments like no other channel! Every race weekend we also host a live Q&A with one of our drivers via Instagram, giving our fans the unique chance to interact with their heroes.

https://www.instagram.com/fiaf3

AGE



THROUGH THE LENS

- Every Thursday on race weekends, a livestream Q&A session with a driver.
- Publishes all the latest hot clips from the sessions and more!

STATISTICS

*103 000 IN

A 13 E 1

298.2K FOLLOWERS*

*AS OF SEPTEMBER 22, 2021

2020 AUDIENCE

67000

Brazil			14%
USA		8%	
UK		7%	
Italy	5	%	
India	4%	0	

TOP COUNTRIES

13 to 17	99	%	
18 to 24			34%
25 to 34			33%
35 to 44		13%	
45 to 54	6%		
55 to 64	1%		
Over 65	2%		

YEAR-ON YEAR GROWTH





FACEBOOK

KEEP UP TO DATE WITH US ON SOCIAL MEDIA





Of course, you can also find us on Facebook (@Formula3), where we encourage fans to interact with us and share their own views on how the Championship is unfolding! Combining all the things our fans love about our Twitter and Instagram pages, our Facebook pages shares information about on-track action and end of session classifications, as well as highlight videos from each round and exciting feature with our current cast of drivers.

https://www.facebook.com/formula3

KEEP IN TOUCH

- Keeps you up to date with all the latest news in the world of F3.
- Your source to the coolest video highlights from the track.

STATISTICS



*AS OF SEPTEMBER 22, 2021

2020 AUDIENCE

TOP COUNTRIES

AGE

13 to 17	4	%			
18 to 24				32	%
25 to 34					36%
35 to 44			15%		
45 to 54		8%			
55 to 64	3%	, o			
Over 65	2%				

YEAR-ON YEAR GROWTH





THE TV BROADCAST

EUROPE

Servus TV / ORF

Czech Republic & Slovakia

Austria

Viaplay

Belgium

AMC Networks

Serbia, Montenegro)

SportKlub

Finland

C More

France

Greece

Cosmote


Hungary

M4

Canal Plus

Telenet

2021 TV RIGHT HOLDERS



SNTV news access

Iceland viaplay Viaplay Baltics (Latvia, Estonia and Lithuania) Italy sky sports Sky Sports Malta הפד TSN Netherlands Ziggo Ziggo Denmark, Norway & Sweden Poland ELEVEN Nordic Entertainment Group Limited Eleven Sports & Polsat Eastern Europe (Bosnia, Kosovo, Portugal ELEVEN Eleven Sports Romania 40 Digisport / Telekom Romania / Clever Media CLEVERMEDIA Russia M4T4! Match TV Turkey S SPORT S Sport United Kingdom and the Republic of Ireland sky sports Sky Sports UK WATCH US ON

https://f1tv.formula1.com

TV BROADCAST SUMMARY

THE 2020 FIA FORMULA 3 CHAMPIONSHIP WAS WATCHED BY A CUMULATIVE TOTAL OF 14.5M VIEWERS

HIGHLIGHTS

KEY MARKETS

NEW MARKETS AND ADDITIONAL DISTRIBUTION





Formula 3 attracted a cumulative audience of **14.5m in 2020** (including streaming services), up a significant **92% from 2019**.

There was particularly significant new coverage from Sky in Germany (1.2m) and Fox Sports in Pan Asia (1.1m). Coverage in Asia returned after being affected by the Fox Sports and Disney merger in 2019, and was the 7th biggest market for F3 in 2020.

The increase in cumulative audience was further helped by there being one more round in 2020 compared to 2019. The cumulative audience per race weekend in 2020 was **1.6m**, **up 70% on 2019**. New or returning markets contributed greatly to the yr-on-yr increase, with Germany now the 3rd biggest market (1.2m), Pan Asia in 7th (1.1m) and Austria in 9th (0.6m).

Coverage in Pan Asia returned to normal after 2019 coverage was affected by the Fox Sports merger with Disney, with much more complete scheduling than we saw in 2019.

The top 2 markets in 2020 were Hungary (1.8m; +79% yr-on-yr) and the UK (1.8m; +235% yr-on-yr), while Australia, Denmark, Slovenia and Pan Latin America all saw audiences double or more compared to 2019. Nine of the top 10 markets by cumulative audiences were either new markets for 2020 or saw increases in cumulative audience yr-on-yr. As mentioned beside, new markets contributed greatly to 2020 audiences, with Germany (1.2m), Austria (0.6m) and China (0.1m) all featuring in the top 20 markets. There was also a significant increase in Russia, with Match taking coverage of the full season this year.

Other markets that took F3 coverage this year having not done so in 2019 include Belgium (Telenet),the Balkans (Sport Klub) and Iceland (NENT).

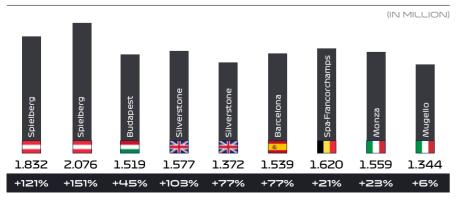
Additionally, in Brazil clips were included in the Gazeta Esportiva sports news programme on the Gazeta television channel, attracting an additional viewership in excess of 100,000 per event in the Sao Paulo region alone, which is not included in the main TV figures.

News packages were also produced and distributed to SNTV subscribers.





CUMULATIVE AUDIENCE BY ROUND



ALL OF THE RACE WEEKENDS IN 2020 ATTRACTED HIGHER AUDIENCES THAN RACES IN THE SAME COUNTRY IN 2019

- All race weekends in 2020 saw increases on the weekend in the same country in 2019, with three weekends seeing the audience more than double.
- One of these was the Styrian weekend, which attracted the highest audience of the season at 2.1m – 151% higher than the 2019 Austrian GP.
- Audiences were generally highest at the start of the season, with the first weekend in Austria recording the second highest audience of the season at 1.8m.
- The average audience per race weekend in 2020 was 1.6m, up 70% on 2019, when there was one race less in the calendar.

2020 CUMULATIVE A	JUDI	ENCE
1. Hungary M4 Sport		1,785
2. United Kingdom Sky Sports		1,781
3. Germany Sky Sport		1,220
4. Italy Sky Sport		1,158
5. Netherlands Ziggo		1,145
6. France Canal+		1,140
7. Pan Asia Fox Sports		1,104
8. Australia Fox Sports	m .	812
9. Austria ORF & Sky Sport		624
10. Denmark TV3	+-	395